

Model KVA630

KVA oil-flooded, multi-vane vacuum pumps are single stage, air cooled and direct driven. This simple design ensures the reliability and the durability that is required in the vacuum industry.

Improved Performance

The performance of the KVA rotary vane vacuum pump has been optimized to provide even deeper vacuum levels than before. Most models can achieve ultimate pressure levels near 0.1 mbar.

Rugged and Reliable

Kinney has built a global reputation for having some of the most rugged and reliable equipment in the industry. The KVA rotary vane vacuum pump is no exception and has many years of proven application experience.

Custom Engineered Systems


Kinney has a knowledgeable team of vacuum application experts who will work with you to design a vane pump vacuum system that is tailored to your specific needs.

Easy to Maintain and Operate

The KVA has been engineered to provide convenient service access to both the oil and filters. Its direct-coupled and air-cooled design requires very little additional maintenance.

Compact and Quiet

The small footprint of the KVA pump allows for maximized tabletop and floor space. A smooth and quiet operation can be expected due to the intentional pump design and vibration isolation.



Features

- Non-metallic vanes
- Oil level sight glass
- Vibration isolators
- Anti-suck back valve
- Integral exhaust filters
- TEFC high efficiency motor
- Models KVA 25-630 include spin-on oil filter
- Drop-in replacements for Busch R 5 Series™* Vane Pumps

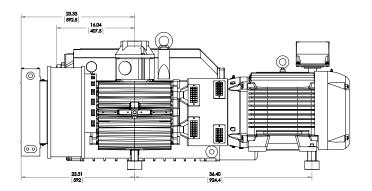
Specifications Table

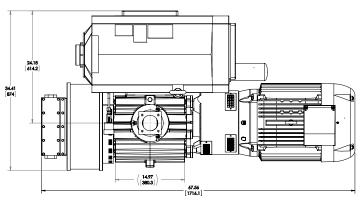
NOMINAL DISPLACEMENT	60 Hz	CFM	460
	50 Hz		388
	60 Hz	m³/h	780
	50 Hz	111711	660
ULTIMATE	Torr		0.08
PRESSURE	mbar		0.11
MOTOR	3 Phase	Нр	25
ROTATIONAL SPEED	60 Hz		1160
NOISE LEVEL	dba	60Hz	79
OIL CAPACITY	Quarts		20
OIL CAPACITY	Liters		19
CONNECTIONS	Inlet NPT		3"
CONNECTIONS	Outlet NPT		3"
APPROX. WEIGHT (with pump & motor, no oil)	lbs.		1,550
	kg		703

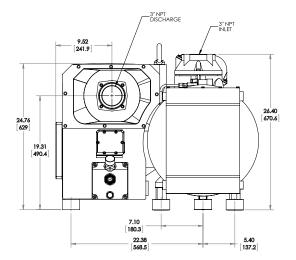
^{*} R 5 series is a trademark of Busch, Inc.

Dimensions

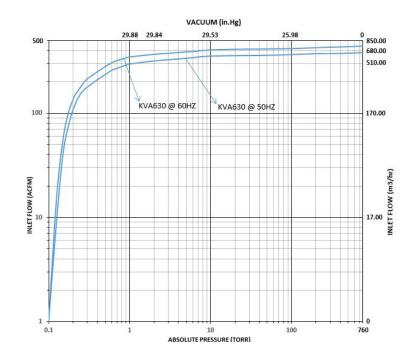
Values shown are approximate and should not be used for construction. Certified drawings are available through your local Kinney Sales Professional. All dimensions are shown in inches and millimeters.







Performance Curve



CONTACT US

For more information, contact your Regional Sales Manager or call us at:

1-800-825-6937

Your Local Sales Professional:

WWW.KINNEYVACUUM.COM K-CS-KVA630 1st Ed. 3/21